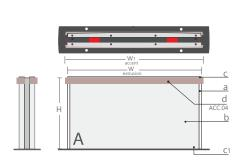
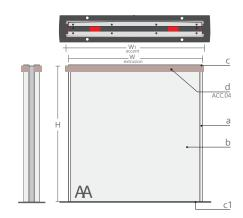
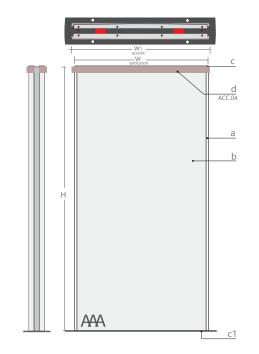
PORTRAIT





 $\Lambda\Lambda\Lambda$



			Α			
Standard sizes						
	No.	Part No.				
	1	Mir2176- Acc.00	2			
	2	Mir2177- Acc.00	30			

A							
H x <u>W</u>							
mm	inch						
254x <u>504</u>	10 x <u>19.8</u>						
305 x 604	12 x <u>23.7</u>						

	A								
	H x <u>W</u>								
	mm	inch							
	406 x <u>504</u>	16 x <u>19.8</u>							
	508 x <u>604</u>	20 x <u>23.7</u>							

$\overline{}$									
Hx	H x <u>W</u>								
mm	inch								
1981 x <u>504</u>	78 x <u>19.8</u>								
1981 x <u>604</u>	78 x <u>23.7</u>								

1. Select the size of the sign from **Extrusion Standard sizes** table.

- 2. Select an accent from the Accent Bar Sizes table.
- 3. Matche the accent size to the sign size. The sizes are underlined in both tables
- 4. Select the Accent location on the sign frame parallel to the location of the end caps.

ACCENT BAR (available page no.*) finish/color options:

- 1. Standard Mirtec anodized colors
- 2. Can be painted or powder coated

Acc	ant Rar	Sizac		The state of the s													
700	ent Bar Sizes				Accent -H1		Extrusion	Extrusion	Extrusion	Extrusion	Extrusion	Extrusion	Extrusion	Extrusion	Extrusion	Extrusion	Extrusion
No.	Accent		mm	inch				W 504mm/19.8" W1 515mm/20.2"									
1	Acc.03			0.51	-		-		-	-	-	-	-	-	-		
2	Acc.04		20	0.79			-				-		-		-		
3	Acc.05		40	1.57		-	-		-	-	-	•	-	-	-		

architectural signage solutions

Venus Accentia Sign Family

Base Mount Stand

NOTES:



EXTRUSION finish/color options: are made from high quality aluminum 6063 with an anodized or oven cured coating

1. clear anodized aluminum



INSERT OPTIONS:

- 1. Painting on aluminum insert w/ graphics
- 2. Digital output w/ acrylic cover
- 3. Digital printing into anodized
- a luminum by Primodize ®

Extrusion finish/color options:

- 1. Mirtec anodized auminum
- 2. Painted standard colors
- 3. Powder coating
- **PANELS**
- 1. Plastic divider black or silver with strips of clear cover
- 2. Natural or anodized alum strips



END CAPS finish/color options:

- 1. clear anodized aluminum
- 2. aluminum end cap painted standard or custom colors



BASE:

Provided by Mirtec as painted galvanized steel w/ pre drilled holes to accept mounting screws

MOUNTING:

Fabricator to utilize all thread and acorn nut method for floor mounting and provide no less than (6) six mounting screws for painted black galvanized steel base. freestanding option available.

