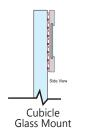
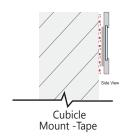
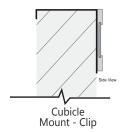
LANDSCAPE


# -W-152mm/6" -W-152mm/6" W-152mm/6"\_ 70mm/2.75" 50.3mm/1.98" 9<sub>mm</sub>/0.75" 38mm/1.5" 38<sub>mm</sub>/1.5" 38mm/1.5" . 19mm/0.75" 16.7<sub>mm</sub>/0.66" 19mm/0.74"

#### **INSTALLATION OPTIONS:**



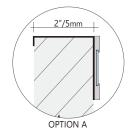


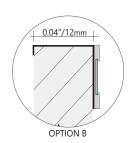




### Standard sizes

		<u>H</u>		W		
No.	Part No.	mm	inch	102mm/4"	152mm/6"	216mm/8.5"
1	MirVP-76-W	<u>76</u>	3		-	
2	MirVP-102-W	<u>102</u>	4	•	•	
3	MirVP-127-W	<u>127</u>	5		-	







# Panel Sign Family

# Cubicle



#### **EXTRUSION**

are made from high quality aluminum 6063 thickness of 4 mm 1/6"

#### Standard

1. Clear anodized aluminum

#### **Custom Made finish/color options:**

- 1. powder coating
- 2. painting
- b

#### **GRAPHIC METHOD for Panels:** (Top & Bottom)

- 1. Silk Screen Printing
- 2. Digital Printing into Anodized Aluminum

**ADA-Ready**™ **Panels:**1. .040 aluminum backed photopolymer

### **Updateable Inserts with Matt Acrylic** cover:

- 1. Digital printing into acrylic
- 2. w/in-house computer paper inserts,
- 3. vinyl inserts, alum' inserts or materials with a small degree of flexibility, such acrylic, wood veneer...

## Hanging accessory finish/color options:

1. Clear anodized aluminum





